DOUGH SHEETER | COUNTER TOP





ASC300

PERFECT COUNTER TOP SHEETER





STANDARD FEATURES

- 12" dough sheet width
- Ideal for any professional kitchen
- Dough Feed Opening: 0.5"
- Stainless steel roller with adjustable thickness
- Sheeting Roller Opening: 0 3/16"
- Drive to connect to optional pasta cutter molds
- Pasta cutter molds sold separately
- Factory and on-location training. The Only Full-Service Pasta Machine Manufacturer in North America!

OPTIONAL FEATURES & ACCESSORIES

- ☐ Pasta trays Perforated Dim: 15.5"W x 23.5"D x 2.75"H
- ☐ Pasta trays Solid Dim: 15.5"W x 23.5"D x 2.75"H
- ☐ APC8 Mobile pasta cart with 8 trays
- ☐ APC20 Mobile pasta cart with 20 trays
- □ Cutter molds sold separately

OPTIONAL PASTA CUTTER MOLDS

- □ 2mm | Spaghetti
- □ 4mm | Tagliatelle
- □ 6mm | Fettuccine
- □ 12mm | Pappardelle



■ WARRANTY

One Year: For more information visit arcobalenollc.com/warranty.html



■ TRY BEFORE YOU BUY

In an effort to ensure success, we maintain a test kitchen where you can have your very own recipe tested for quality — at NO COST to you! Call for details.

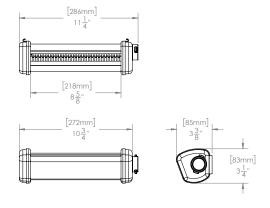


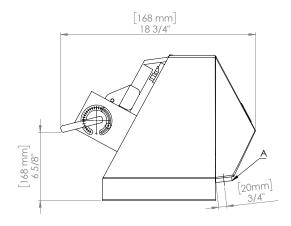
DOUGH SHEETER | COUNTER TOP

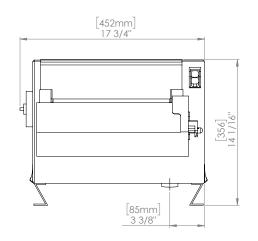


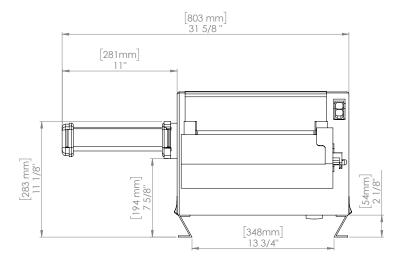
ASC300 TECHNICAL SPECIFICATIONS

Model	ASC300
Dough Sheet Width	12″
Dough Feeder Opening	0.5"
Sheeting Roller Opening	0 - 3/16″
Diameter of Sheeting Rollers	2"
Electrical Power	120V/1/60Hz 6 Amps
Nema Plug	5-15P
Cord Length	6.5 ft
Machine Dimensions	17.75″W x 18.75″D x 14″H
Shipping Dimensions	21″W x 20.5″D x 25″H
Machine Weight	60 lbs
Shipping Weight	70 lbs
Pasta Cutter Mold Dough Width	8.5" dough sheet
Pasta Cutter Mold Dimensions	11.25″W x 3.5″D x 3.25″H
Pasta Cutter Mold Weight	7 lbs
Shipping Class	85









CAD file available. Please contact factory 717-394-1402. ∣ Specifications subject to change without notice ∣ © Copyright 2020 Arcobaleno™, LLC